

ReFi Blockchain Ecosystem

Making it easy to invest in sustainability on web3

Mutaz Majdoub Founder & CEO

Mohammad Shawamreh Founder & CTO

Montreal . London . Amman



Startup World Cup Regional Winner 2023





HackerNoon Startups of the Year 2024





"Nothing is True, Everything is Permitted." - 'Assasin's Creed 1'

Problem



Investing in Sustainability: A Global Necessity



The world urgently needs to invest over **\$5 trillion** annually in sustainability infrastructure for the next **15 years** to effectively combat **climate change** and **environmental degradation**.

Emerging Markets Investing Gap



There is a significant investing gap between developed economies and emerging markets, causing economic instability and limiting financial growth. For example, only 5% of people in emerging markets invest in financial markets, compared to over 25% in Western Europe and 50% in the US.





Web3 & Tokenization

More Inclusive, Efficient, and Transparent System for Trading Assets.



RWA tokenization is one of the most important practical applications of blockchain and cryptocurrency and is poised to revolutionize the global financial sector.

Market Validation



Web3 & Tokenization

Next Generation for Markets and the Future of Securities.





BlackRock CEO Larry Fink's: "The next generation for markets, the next generation for securities, will be tokenization of securities."





ReFi blockchain ecosystem specializing in tokenizing sustainability RWA assets to create stable and transparent sustainability-backed cryptocurrency.

The platform makes it possible to:

- Easily invest and trade in tokenized sustainability assets on Web3.
- Channel capital into sustainability projects.
- Promote innovative sustainability initiatives.

> Capital for Sustainability Combat Climate Change Creates jobs & Economic Opportunities > Democratization of Investments

Increasing Financial Inclusion Protecting Against Inflation

Platform





RWA Tokenization Launchpad

Web3 application designed for asset owners to streamline the tokenization and distribution process of their assets.



ReFi Cryptocurrency Marketplace

Marketplace to allow users to evaluate, invest, and trade investment opportunities in sustainability.



Web3 Distribution Framework

Framework to ensure tokenized assets are available across Web3 channels.



L1 Blockchain Platform

Smart-chain that can exchange assets and data with other blockchains without central exchanges.

Web2 Financial Platform

Enabling essential functionalities for traditional financial operations within established financial networks.

Coins



Cryptocurrencies dedicated to promoting sustainability



• **Governance Participation** Allows coin holders to participate in the platform **governance**.

• Validators

To become a validator, entities must stake GGEZ1 coins as collateral.

• Validation Rewards

Validators who process transactions are rewarded for their participation in the consensus process, incentivizing network participation and increased security.

• Fixed Coin Supply Maximum supply of 1,777,777,777 GGEZ1.



GG ReFi Coin

• Asset-backed Trusted, secure, and stable cryptocurrency

• ReFi Investments

Backed by a portfolio of diversified global investments in sustainability, the coin price reflects the value of the underlying assets; new coins get minted to meet user demands; there are no supply limits.

Staking

Coin holders can stake their coins and earn passive income.

Store of Value

Safe store of value with limited price volatility and protection against inflation.





ReFi: Regenerative Finance

Investment Approach that Generates Financial Returns & Social-Environmental Impact



Investing in Sustainability ... financially and ethically attractive







Tokenized Investment Fund

Diversified global portfolio holding ETFs, stocks, and direct investments



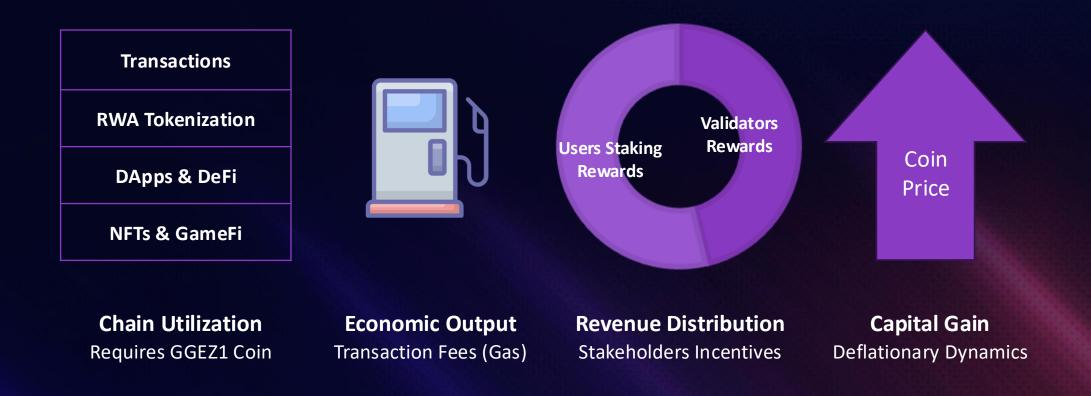


Business Model



Tokenomics-Based Economic System

Increasing chain utilization boosts demand and increases the GGEZ1 coin value.



Financial Projection



Tokenizing \$15b by 2030

Generating \$70 million to stakeholders.

Market Share

- Share from traditional fiatbacked stablecoins like USDT and USDC. Market size around \$150b
- Benefit from the anticipated growth of RWA tokenization

Asset Collateral Value (Billions USD)	15
Year	2030
Network Annual Revenue (Millions USD)	50-70
Tokenization Market Share	< 1%
Chain Market Cap (Billions USD)	3
Coin Price Multiples	20-50

Coin Price Multiples >

Tokenization Market Size >

Relevance of on-chain asset tokenization in 'crypto winter'

Tokenized assets is expected to reach \$16 trillion by 2030, Report by Boston Consulting Group

Go-to-Market Strategy



Ensure coins availability on web3 channels starting with DeFi.



Direct Access Thru GGEZ website



Cryptocurrency Exchanges Getting Listed on CEXs



Multi-chain Availability Smart Contracts



Decentralized Exchanges Various DeFi protocols & DEXs



Payment Processors Establish Partnerships



Wallet Integration

Support Wide range of wallets

Regulatory Compliance

Sales & Marketing



Targeted marketing with exceptional user experience to drive organic growth.









Web3 Distribution

Ensure platform cryptocurrency are available on various web3 channels.

Partnerships with Asset Custodians

Asset custodians, equity firms, wealth management firms, fund managers.

Target Market

Target GEN Z crypto users & communities in countries with high crypto adoption such as UAE and Turkey.

Marketing Strategies

Using organic marketing channels such as affiliate and influencer marketing.

Competition



Sustainability-backed Cryptocurrency: Profitable, Ethical, Impactful.

Feature	GGEZ1 (ReFi Coins)	Bitcoin	Ethereum	Smart-chains coin	Stablecoins (Fiat)	Gold- backed
Market Share	\$15b 0.15%	\$1,000b 51%	\$355b 18%	\$250b 13%	\$150b 7%	\$500m 0.05%
Price Stability	Yes	No	No	No	Yes	Yes
Protection Against Inflation	Yes	Yes	Yes	Yes	No	Yes
Trust: Safe Store of Value	Yes	Yes	Yes	No	Yes	Yes
Impact Investing (ReFi)	Yes	No	No	No	No	No
Emerging Markets Focus	Yes	No	No	No	No	No

Value Proposition



End Users



Asset Owners

Investing in Valuable Assets

Trusted, secure, and stable asset-backed cryptocurrency that earns rewards.

- Safe store of value with limited price volatility and protection against inflation
- Earn Staking Rewards
- Promote Sustainability (ReFi).

Unlock Liquidity

Unlock liquidity and global reach with secure and efficient tokenization.

- Access to liquidity at lower transaction costs and faster settlement times
- Generate income from token transaction fees
- Increased market value of the asset



Traction & Roadmap



2025 Year Plan

Traction







Fintech Experts with 2 Successful Implementations and 1 Exit.





Private/Seed Round.

Raising	Share	No. Coins	Coin Price	Valuation
\$1,440,000	3 %	53,333,333	0.027	\$48,000,000

Ecosystem Expansion

Distribution | Marketing | Users | Transactions



"A sword wields no strength unless the hands that holds it has courage." Legend of Zelda: Twilight Princess'.





Sustainability-Backed Cryptocurrency

Real-world Impact | Real Financial Returns

Invest in a Web3 project that benefits people and the planet.



"The strength of the heart, the will to keep going, even in the darkest of times." — Kingdom Hearts

Appendix

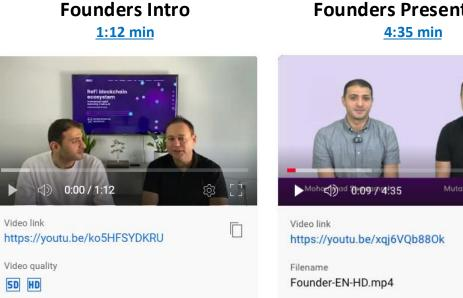


- 1. Project Videos
- 2. References
- 3. Market Size (1/2)
- 4. Revenue Streams
- 5. Revenue Potential
- 6. Financials Projections (1/2)
- 7. Competitive Landscape
- 8. Market Validation (Why Now)
- 9. Competitive Advantage
- 10. Why Us
- 11. PoS L1 Blockchain
- 12. Tokenization Launchpad
- 13. Tokenomics

- 14. US Entry
- 15. Where we want to be in 5 years
- 16. 10 Year Vision: Global Sustainability Innovation Launchpad
- 17. RWA Tokenization Ecosystem
- 18. Future Sustainability-Backed Coins
- 19. Next Generation Markets
- 20. GEZ Z Preferred Platform for Investing
- 21. ReFi Investment Strategy
- 22. Counterparty Risk
- 23. Platform Modules
- 24. Technology Stack
- 25. Devathon on GGEZ1 Chain
- 26. Blockchain Ecosystems Coins Price Multiples (1/2)

Project Videos






Video quality SD HD

Founders Presentation





Filename GGEZ1 Pitch Deck Short Animation 3.mp4

Pitch Deck Full

10:50 min

Video quality

SD HD

Project Demo 4:18 min



Video link https://youtu.be/Tboq3t_6prE

Filename GGEZ1 Project Demo Mutaz.mp4

Video quality

SD HD

剀

 \Box



 \Box

References





Sam Ali

Strategic Partnerships & Ventures at Denka Corporation Doctor of Philosophy (PhD), Experimental Medicine, McGill University Relationship: Studied at the same university and friend Email: samali.cal@gmail.com Phone: +1 650-200-9395



Saeb Farhan

Professor of International Marketing, Al Zaytoonah University PhD Global Marketing, University of Huddersfield, Yorkshire Relationship: Personal contact, friend, and advisor Email: saebfarhan@gmail.com Phone: +1 647-865-1946



Guy Raymond El Khoury Founder & CEO at Accomplish Financial BSc, Industrial Engineering, Purdue University Relationship: Work together at Accomplish Financial, colleague Email: guy.raymond@accomplish.com





Iddrisu Awudu

Associate Professor of Management, Quinnipiac University Ph.D. Industrial and Manufacturing Engineering (IME), North Dakota State University Relationship: Personal contact and advisor Email: iddrisuawudukasoa@gmail.com Phone: +1 203-582-7906



Haytham Kamhiyah

Phone: +44-7500-902733

CEO at Europe Arab Bank EAB University of Jordan BSc, Accounting & Business Management Relationship: Business contact Email: hkamhiyah@gmail.com Phone: +962 7 9554 4544



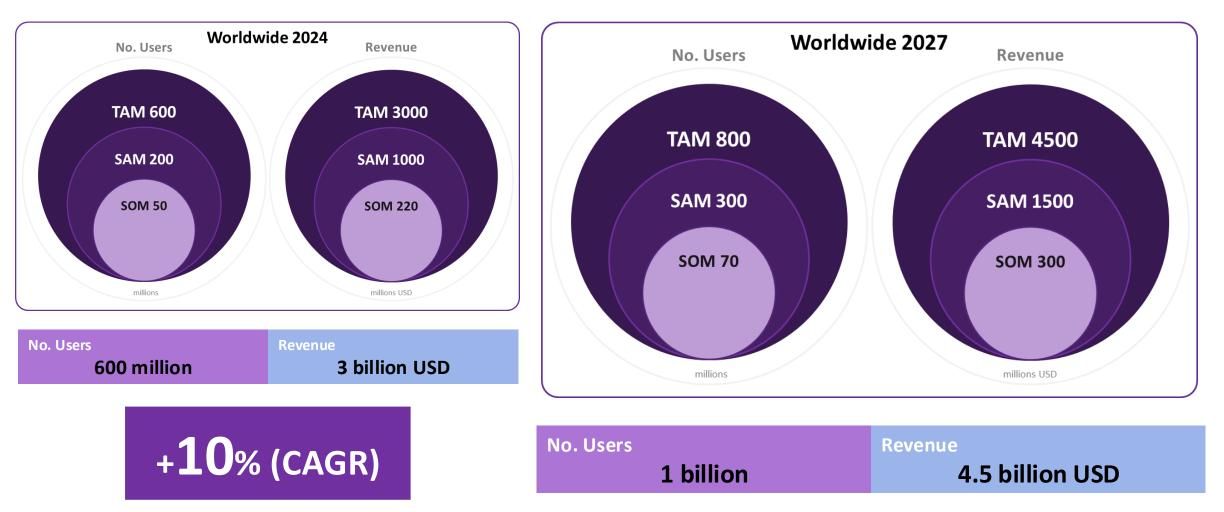


Alex De Marco

Founder & CEO @ MoneyStack, Inc. Master of Applied Science, Electrical Engineering, Concordia University Relationship: We worked together on several IT projects Email: alex6152@gmail.com Email: alex@moneystack.com

Market Size

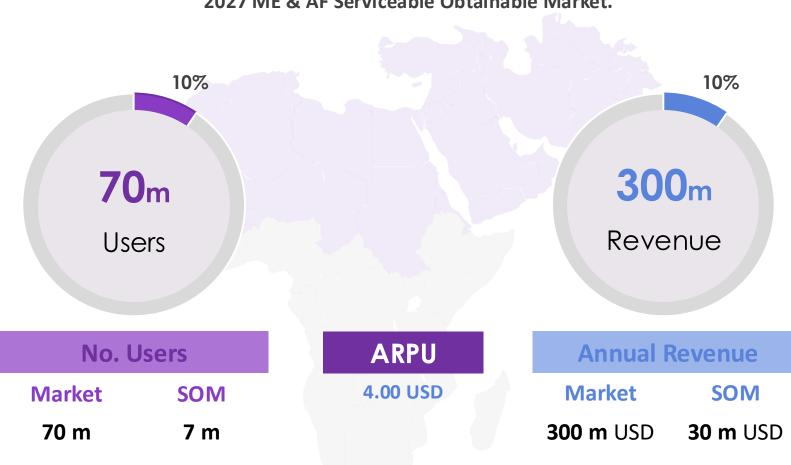




ME & AF Asset-backed Cryptocurrency Market Size

Market Size





2027 ME & AF Serviceable Obtainable Market.

Revenue Streams





Transaction Fees

Earned from users for various transactions on the blockchain such as transfers and payments.





Earnings & Interest

Generated by investing reserves in income-generating ReFi projects. **Tokenization Launchpad**

Fees for tokenization of assets on the GGEZ1 platform.

	2027 ARPU (USD)							
MAUs	2	3	4	5				
5	10	15	20	25				
10	20	30	40	50				
15	30	45	60	75				
20	40	60	80	100				

	2032 ARPU (USD)							
MAUs	3	4	5	6				
20	60	80	100	120				
30	90	120	150	180				
40	120	160	200	240				
50	150	200	250	300				

Potential Annual Revenue Millions (USD).

Financials



Income Statement, NPV, IRR

Entry	Year 1		Year 2		Year 3		Year 4		Year 5		Total	Entry		Year 5
												Paid-In Capital	\$	27,000,000
Revenue	\$ 1,424	\$	64,120	\$	977,077	\$	10,789,622	\$	115,019,495	\$	126,851,738	Discounted Period		1.00
Less: Cost of Revenue	\$-	\$	-	\$	-	\$	-	\$	-	\$	-	Discount Factor		0.76
Less: Sales Tax/VAT	\$ -	\$	-	\$	-	\$	-	\$	-	\$	-	Discounted Free Cash Flows	\$	54,807,438
												Net Present Value (NPV)	\$	34,331,796
Gross Profit	\$ 1,424	\$	64,120	\$	977,077	\$	10,789,622	\$	115,019,495	\$	126,851,738	Internal Rate of Return (IRR)		-11%
	6 (4 505 0 CA)		(4 70 4 664)		(0.000.40.4)		(40.554.070)		(00.000.70.4)	~	(426.407.062)	Equity Value		
Less: General, Administrative & Operating Expenses	\$ (1,535,364)		(4,794,661)		(9,332,424)						(126,197,062)	Enterprise Value		34,331,795.55
Less: Depreciation	\$ (15,263)	-	(59,825)		(96,438)		(140,325)		(195,138)		(506,988)	Cash		1,250,070.18
Other Income (Expenses)	\$ 10	\$	79	Ş	898	Ş	17,235	\$	261,322	Ş	279,545	Financial Debt		-
Operating Income	\$ (1,549,192)	\$	(4,790,287)	\$	(8,450,887)	\$	(8,885,346)	\$	24,102,946	\$	427,233	Equity Value	\$	35,581,866
	 			1		_					1		_	
No. of Users	1,700		39,500		570,400		6,679,000	ו	63,077,0	00		Implied Multiples		
												Enterprise Value/EBITDA		(22.38)
No. of MA Users	510		11,850		171,120		2,003,700	ו	18,923,1	00		Private Equity (PE)		(22.97)
								_				Price-To-Book Ratio (P/B)		24.53
ARPU	\$ 0.84	\$	1.62	\$	1.71	\$	5 1.62	2	\$1.8	82		L		
											Expenses	Category Tota	ıl	%
ARPU (Active)	\$ 2.79	\$	5.41	\$	5.71	\$	5.38	3	\$6.0	08				

\$ 29,110,736 23.07%

\$ 27,100,051 21.47% \$ 69,986,275 55.46%

100%

\$126,197,062

Acquisition Costs

All Other Operating Expenses

Retention Cost

Total

Financials

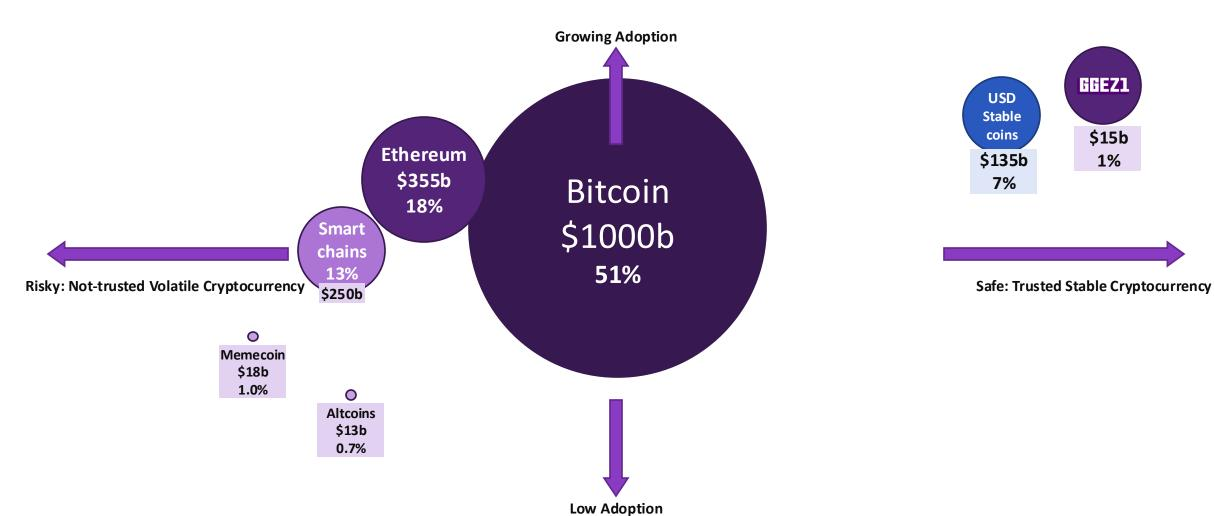


\$30.00 Millions \$26.88 Cash Flow \$25.00 Net Cash - Cumulative — Linear (Net Cash) \$20.00 \$15.73 \$15.00 \$11.15 \$9.28 \$10.00 \$8.62 \$7.42 \$7.24 \$6.71 \$6.58 \$6.64 \$5.35 \$4.42 \$4.51 \$4.23 \$4.31 \$4.10 \$5.00 \$2.91 \$2.91 \$2.87 \$2.57 \$2.38 \$2.03 \$1.86 \$2.13 \$1.37 \$1.25 \$-\$(0.30) \$(0.54) \$(0.53) \$(0.78) \$(1.12) \$(1.33) \$(1.53) \$(1.50) \$(2.03) \$(2.28) \$(2.29) \$(2.45) \$(2.57) \$(5.00) Y1/Q1 Y1/Q2 Y1/Q3 Y1/Q4 Y2/Q3 Y2/Q4 Y3/Q1 Y3/Q2 Y3/Q3 Y3/Q4 Y4/Q1 Y4/Q2 Y4/Q3 Y5/Q1 Y5/Q2 Y5/Q3 Y5/Q4 Y2/Q1 Y2/Q2 Y4/Q4 \$(540,472) \$4,103,949 \$(1,120,68 \$(1,326,99 \$(1,534,73 \$7,243,936 \$(2,032,50 \$(2,276,65 \$(2,451,22 \$7,421,165 \$(2,294,20 \$(1,501,57 \$(531,456) \$2,128,896 \$6,637,019 \$15,731,62 \$2,866,294 \$(295,024) \$(780,728) \$(2,566,40 Net Cash Cumulative \$2,866,294 \$2,571,270 \$2,030,798 \$1,250,070 \$5,354,020 \$4,233,337 \$2,906,346 \$1,371,608 \$8,615,544 \$6,583,040 \$4,306,386 \$1,855,159 \$9,276,323 \$6,709,922 \$4,415,713 \$2,914,138 \$2,382,681 \$4,511,578 \$11,148,59 \$2,6880,222

Cashflow

Competitive Landscape





2024 Emerging Markets

Market Validation



BlackRock Launches Its First Tokenized Fund, BUIDL, on the Ethereum Network

+12.5%	+43.7%	\$ 16 т	\$ 1.0 т
Global cryptocurrency market size growth (CAGR)	Web3 economy market size growth (CAGR)	Projected tokenized assets market size by 2030	Global investment in sustainable infrastructure by 2025

BlackRock.

BlackRock CEO Larry Fink says it best: "The next generation for markets, the next generation for securities, will be tokenization of securities."

Next Generation Markets >

BlackRock today unveils its first tokenized fund issued on a public blockchain, the BlackRock USD Institutional Digital Liquidity Fund ("BUIDL" or the "Fund"). BUIDL will provide qualified investors with the opportunity to earn U.S. dollar yields by subscribing to the Fund through Securitize Markets, LLC.

Competitive Advantage







1st to Market ME & AF

- ME & AF focused blockchain ecosystem.
- Allow us to establish strong brand recognition and customer loyalty before competitors enter the market.
- Additional time to perfect the product.

Blockchain Features & Interoperability

- Fast transaction processing: transactions are confirmed in under 7 seconds with a capacity to process 10,000 TPS.
- Low Cost Transactions: Fees are under \$0.01.

Sustainability Investments ROI

- Offer long-term financial returns and significant risk mitigation, making them financially attractive.
- Cryptocurrency promote trust and offer users a safe store of value, and protection against inflation.



ReFi Approach to Investments

- Create sustainable and equitable financial system.
- Appeals to environmentally and socially conscious investors and end users, aligning with global trends towards responsible investing.

Why us



- **1.** We have extensive experience in fintech platform development (Founder/Market fit)
 - We love to design and build applications ... we are builders, and we are building the GGEZ platform.
 - We have built fintech solutions for over 12 years with two successful fintech platform deployments.

2. We have regional market experience with market insights

Operating EVD platform since 2015 with 250 million USD annual revenue.

3. No Public Blockchain from/to the ME&AF Region

- No major live blockchain ecosystem from the region and servicing the region.
- To become the first widely adopted asset-backed cryptocurrency in the emerging markets ME/AF.

4. Real-world assets are the most valuable asset

People in our region value real world assets above any other asset class.

5. Huge market opportunity

- Blockchain and Web3 framework opened a new market with potential for mass adoption.
- ME&AF Market potential: 70m users with 300m USD in annual revenue.

Proof-of-Stake Layer 1 Blockchain





Interconnected & Decentralized

Freely exchange assets and data with leading blockchains and without central exchanges.



Fast & Low Fee Transactions

Transactions are confirmed in under 7 seconds, and fees are under \$0.01 with a capacity to process 10,000 TPS.

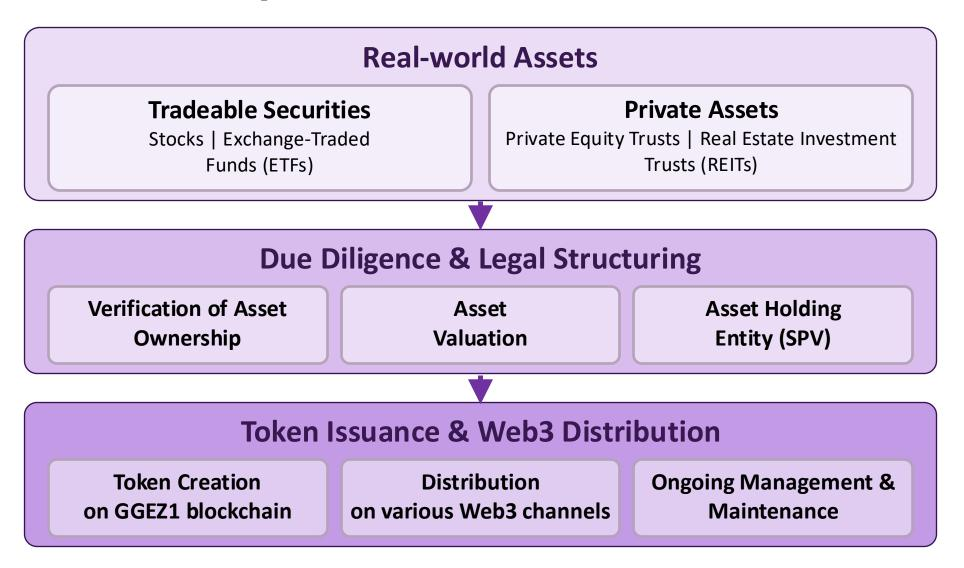


Tokenization Infrastructure

Live connections with funds trading exchanges to mint and burn coins on demand to ensure supply aligns with market conditions.

Tokenization Launchpad





Tokenomics



Total supply: 1,777,777,777 GGEZ1

Allocation	PER	Tokens
Token Sales - Seed	3%	88,888,889
Token Sales - Rounds A,B,C,D,E,F	37%	622,222,222
Team and Advisors	20%	355,555,555
GGEZ1 Foundation	10%	177,777,778
GGEZ1 Labs	10%	177,777,778
Rewards & Incentives	5%	88,888,889
Ecosystem and Liquidity Pools	10%	177,777,778
Reserves	5%	88,888,889
Total	100.00%	1,777,777,777

US Entry



Formation of a financial entity to manage tokenized assets





Financially Regulated



Formation of Investment Trusts



In 5 Years: Top 50 Cryptocurrencies



Where we see the project in 5 years:



Global Sustainability Innovation Launchpad



10 Year Vision: Sustainability at the core of business innovation

Modeling YCombinator, a platform to incubate, accelerate, and finance sustainability startups; integrating Cryptocurrency and Tokenomics into the financial model to enhance funding.

1. Startup Accelerator Program

 Tailored for early-stage startups, this program offers intensive mentorship, technical assistance, and operational support to refine business models, enhance product offerings, and prepare for market expansion.

2. Venture Capital Funding

Investing in more mature sustainability-focused startups that demonstrate potential for significant environmental impact and commercial success. The fund aims to propel these companies into their growth phases, ensuring they have the capital necessary to scale operations and increase their reach.

3. Global Network Access

Startups part of ecosystem gain access to a global network of industry experts, potential partners, and investors, enhancing their visibility and connectivity in the international market.

4. Web3 Capital

Leveraging cryptocurrency to access global capital.

Real World Asset (RWA) Tokenization Ecosystem





ReFi Coins

Ð

Crypto to promote and fund projects the world needs.



Geothermal energy, where power plants convert the heat beneath the Earth's crust into electricity.



High-quality carbon removal for your climate strategy via Climeworks' direct air capture and storage (DAC+S) technology.



Hydrogen is the only near-term, scalable, true zero-carbon fuel for aviation.

SOURCE

Renewable drinking water system. Clean, safe, made entirely off-grid, almost anywhere in the world.



Industrialization of Fonio production in Africa. Fonio grows in the poorest soils. It doesn't need a lot of water to grow. No matter the climate, it will grow and grow very fast: it can be mature in only two months!



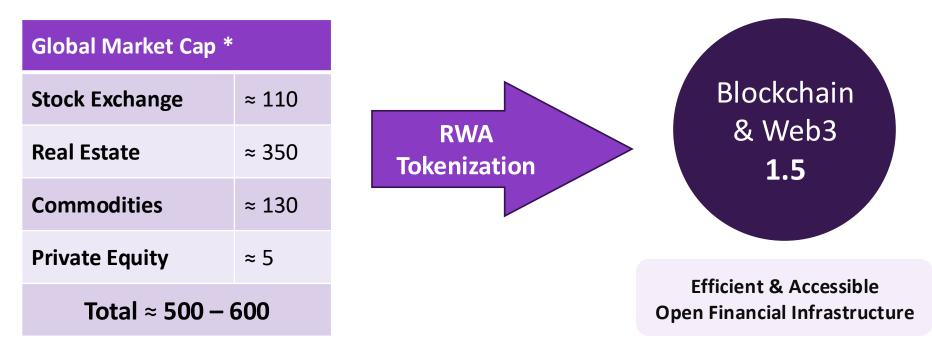
Africa's first green hydrogen plant in Namibia, a 85 MW solar park and a green hydrogen production unit.



Next Generation for Markets



Transition of trading activity to public blockchains and web3 platforms



* Trillions

Boston Consulting Group (BCG):

Projected market size for tokenized assets is expected to reach 16 trillion USD by 2030. That's 2-3% of the total market.

GEZ Z Preferred Platform for Investing



Gen Z Investors

Crypto Vs. Traditional Securities



United States



Emerging Markets

Favoring digital and decentralized financial platforms over traditional ones.

Crypto Is Part of Their Retirement Strategy

ReFi Investment Strategy



Investment approach that aims to generate both financial returns and social and environmental impact

- **1.** Dedicated to Investing in Sustainability
- 2. Investments in high-value real-world assets: Land, Buildings, Etc.
- 3. Extreme diversification across asset classes, sectors, and markets
- 4. Aim for stable, long-term returns on investment
- 5. Employs advanced financial modeling: Black-Scholes/Merton equation

Counterparty Risk



Assets secured with extreme diversification of assets collateral across multiple intermediaries, sectors, and markets.

Markets	US	EU	AF	ME	Global
ETFs	16%	16%	16%	16%	16%
REITS	4%	4%	4%	4%	4%
Clean Energy	4%	4%	4%	4%	4%
Wind Power	4%	4%	4%	4%	4%
Green Infrastructure	4%	4%	4%	4%	4%
Trusts Formation	4%	4%	4%	4%	4%
Geothermal Energy	1%	1%	1%	1%	1%
Fonio Farms	1%	1%	1%	1%	1%
Green Hydrogen	1%	1%	1%	1%	1%
Renewable Drinking Water Systems	1%	1%	1%	1%	1%

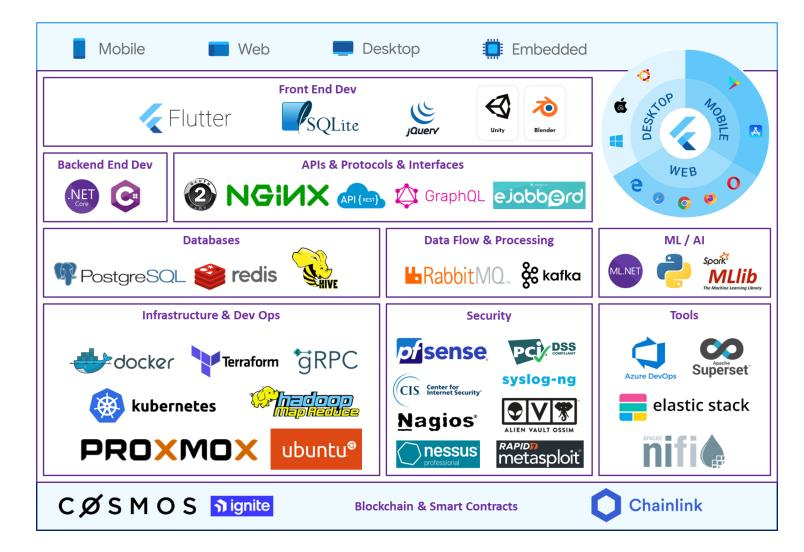
Platform



Web3 Integrations IBC Interoperability Protocol Cross-Chain	Tokenization Launchpad Onboarding & Compliance. Investments & Collateral Mgmt. Asset Evaluation & Dynamic Adjustments. Liquidity Mgmt. Distribution Mgmt.	Blocks Validator Blocks Validator Chain Transact Assets Collateral & On-Chain Govern Proposals	s Details tions & Trades ance &	Users Portal Onboarding Users & Organizations Profile Mgmt. Assets Mgmt. ReFi Crypto Marketplace E-Wallet and Chain Accounts Mgmt.	Web2 Integrations Payment Gateways Banking Networks
Bridges Cryptocurrency Exchanges	REST RPC Real-time	KYC/KYB Validation			
CEX & DEX DeFi Protocols Wallets	L1 Blockchain Platforn Decentralized Interconner Proof-of-Stake Public Validators Sr Fast & Low Fee Transactio COSMOS SDK	cted mart Contracts	Web Acco E Paymer Secur	Fraud Detection Messing Services: Email/SMS/Push Providers	



Technology Stack



GGEZ1 Chain Devathons



Empowering the Next Generation of Web3 Developers

An immersive training and innovation program in partnership with a leading tech institute. Over several months, students will dive into:

- Hands-on coding workshops covering:
- React & Node.js for DApp frontend and backend development
- Real-time frameworks & WebRTC for live interactions
- GameFi mechanics and AI integrations for next-gen DApps

Participants will learn to build AI-powered GameFi applications on the GGEZ1 blockchain, leveraging the platform's scalable L1 infrastructure tailored for sustainability and ReFi innovation. At the end of the program, students will:

- Pitch their DApps to a panel of Web3 leaders
- Demonstrate real working prototypes
- Compete for prizes, recognition, and potential incubation on the GGEZ1 platform

This initiative fuels the GGEZ1 vision of a vibrant developer ecosystem driving sustainable innovation through blockchain.

Blockchain Ecosystems Price Multiples



Price Multiples Based on Initial Coin Sale Price

Chain	Bitcoin	Ethereum	Binance	Solana	XRP	Toncoin	Cardano	Avalanche
Multiples	>100,000	>10,000	26	770	90	12	23	76
Market Cap (B)	1400	450	90	70	29	22	16	15
Market Share	53%	17.5%	3.5%	3.0%	1.15%	0.85%	0.65%	0.60%
Current Price	70,000	3,700	600	170	0.53	6.3	0.47	38.3
Launch Price	0.08	0.30	23	0.22	0.006	0.50	0.02	0.50
Launch Year	2009	2015	2020	2020	2012	2018	2017	2020

Blockchain Ecosystems Price Multiples



Price Multiples Based on Initial Coin Sale Price

Chain	Polkadot	Tron	Near	Aptos	Hedera	Cosmos	Stellar	Cronos
Multiples	25	60	20	9	1	84	40	500
Market Cap (B)	10	10	8.5	3.8	3.8	3.3	3.1	3.1
Market Share	0.40%	0.40%	0.35%	0.15%	0.15%	0.13%	0.12%	0.12%
Current Price	7.25	0.115	7.95	8.9	0.109	8.4	0.11	0.12
Launch Price	0.29	0.002	0.40	1	0.09	0.10	0.0027	0.017
Launch Year	2020	2017	2020	2022	2019	2019	2014	2018



ggez.one

ReFi blockchain ecosystem

Mutaz Majdoub Founder & CEO Mohammad Shawamreh Founder & CTO

Email: ggez@ggez.one Tel: +1 (518) 282-4412

"Strength lies in differences, not in similarities." — Civilization VI

